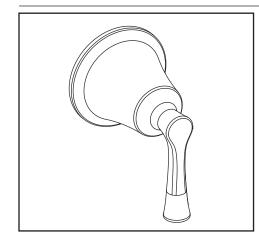


ESTATE® IN-WALL DIVERTER VALVES



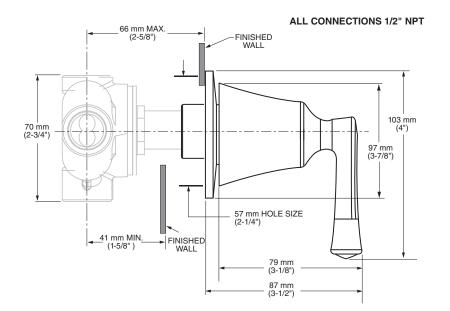
MODEL NUMBER:

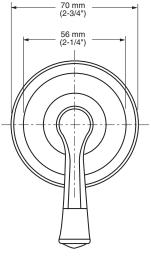
TRIM KIT:

□ **T722.430 Diverter Valve Trim** Valve trim ONLY. LESS Valve.

ROUGH VALVES BODIES:

- □ R422 Two-Way In-Wall Diverter Valve Rough (Discrete) 1/2" NPT inlets/outlets. 2 Discrete functions. LESS Handle.
- □ R422S Two-Way In-Wall Diverter Valve Rough (Shared) 1/2" NPT inlets/outlets. 2 Discrete/1 Shared functions. LESS Handle.
- □ R433 Three-Way In-Wall Diverter Valve Rough (Discrete) 1/2" NPT inlets/outlets. 3 Discrete functions. LESS Handle.
- □ R433S Three-Way In-Wall Diverter Valve Rough (Shared) 1/2" NPT inlets/outlets.3 Discrete/3 Shared functions. LESS Handle.





GENERAL DESCRIPTION:

In-Wall Diverters: Rotational control alternates water flow between two (R422/R422S) or three (R433/R433S) different shower outlets (i.e. showerhead, handspray, body side spray or tub spout). Forged brass valve body. Mixed water inlet and two (R422/R422S) or three (R433/R433S) outlets are marked on back of valve body. 1/2" NPT connections on mixed water inlet and two (R422/R422S) or three (R433/R433S) outlets. Stamped brass escutcheon. Tub port with increased water flow (see chart).

NOTE: Cannot be used as a shut-off valve.

PRODUCT FEATURES:

Solid Brass Construction: Durable, ideal material for prolonged contact with water.

Removable Plaster Guard: Permits checking of valve installation prior to installing trim parts.



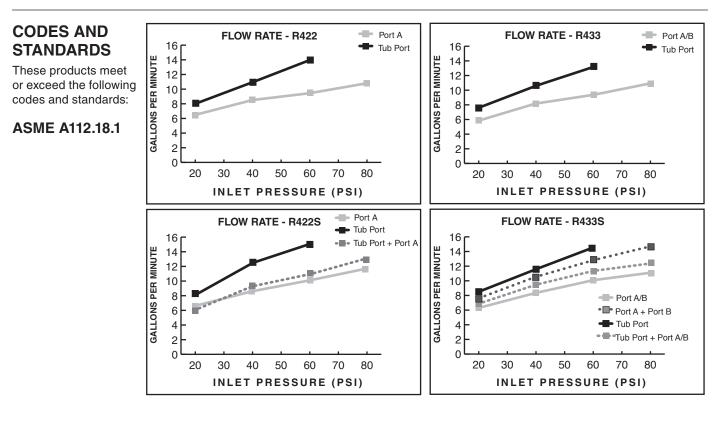
ADA COMPLIANT

SUGGESTED SPECIFICATION

Two (three) way diverter shall feature a forged brass body with 1/2" NPT mixed water inlet and outlets. Fitting shall be American Standard Model # T722.430.___ (Diverter Valve Trim) and R4___. (Rough Valve Body).



ESTATE[®] **IN-WALL DIVERTER VALVES**



		* TRIM & ROUGH MUST BE ORDERED SEPARATELY.	Finish Options			
KITS *	Product		Polished Nickel	Legacy Bronze	Polished Chrome	PVD Brushed Nickel
MI%	Number	Description	013	278	002	295
Ţ	T722.430	Diverter Valve Trim. LESS valve.				

	Product Number	Description
ALVE	R422*	Two-Way In-Wall Diverter. 2 Discrete functions. LESS handle.
ROUGH VALVE BODIES	R422S*	Two-Way In-Wall Diverter. 2 Discrete/1 Shared functions. LESS handle.
BB	R433*	Three-Way In-Wall Diverter. 3 Discrete functions. LESS handle.
	R433S*	Three-Way In-Wall Diverter. 3 Discrete/3 Shared functions. LESS handle.



ADA Meets the American Disabilities Act Guidelines and ANSI A117.1 Requirements for the physically challenged.